



SPC BENCHMARK 1TM EXECUTIVE SUMMARY

IBM CORPORATION IBM System Storage® DS3524 Express Turbo

SPC-1 V1.12

Submitted for Review: December 31, 2010 Submission Identifier: A00100

EXECUTIVE SUMMARY

Test Sponsor and Contact Information

	Test Sponsor and Contact Information
Test Sponsor Primary Contact	IBM Corporation – <u>http://www.ibm.com</u> Bruce McNutt – <u>bmcnutt@us.ibm.com</u> 650 Harry Road C2 500 San Jose, CA 95120 Phone: (408) 927-2717 FAX: 0086 28 62905793
Test Sponsor Alternate Contact	IBM Corporation – <u>http://www.ibm.com</u> Vernon Miller – <u>millerv@us.ibm.com</u> KBV/9062-2 9000 South Rita Road Tucson, AZ 85744 Phone: (520) 799-4849 FAX: (520) 799-5550
Auditor	Storage Performance Council – <u>http://www.storageperformance.org</u> Walter E. Baker – <u>AuditService@StoragePerformance.org</u> 643 Bair Island Road, Suite 103 Redwood City, CA 94063 Phone: (650) 556-9384 FAX: (650) 556-9385

Revision Information and Key Dates

Revision Information and Key Dates			
SPC-1 Specification revision number	V1.12		
SPC-1 Workload Generator revision number	V2.1.0		
Date Results were first used publicly	December 31, 2010		
Date the FDR was submitted to the SPC	December 31, 2010		
Date the priced storage configuration is available for shipment to customers	currently available		
Date the TSC completed audit certification	December 30, 2010		

Tested Storage Product (TSP) Description

The IBM System Storage DS3500 Express Storage Systems and EXP3500 Express Expansion Units are the newest addition to the IBM System Storage DS3000 series family of entry disk storage systems. The DS3500 delivers affordable, entry-level configurations for small and medium businesses in compact 2U, 19-inch rack mount enclosures, with the flexibility to scale in capacity, performance, host interfaces, and functions as your business grows or requirements change.

Summary of Results

SPC-1 Results				
Tested Storage Configuration (TSC) Name: IBM System Storage® DS3524 Express Turbo				
Metric Reported Result				
SPC-1 IOPS™	24,449.27			
SPC-1 Price-Performance	\$3.90/SPC-1 IOPS™			
Total ASU Capacity	13,412.881 GB			
Data Protection Level	Protected (Mirroring)			
Total TSC Price (including three-year maintenance)	\$95,384.00			

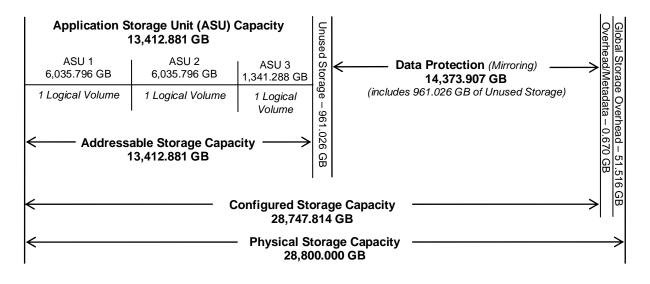
SPC-1 IOPS™ represents the maximum I/O Request Throughput at the 100% load point.

Total ASU (Application Storage Unit) **Capacity** represents the total storage capacity read and written in the course of executing the SPC-1 benchmark.

A **Data Protection Level** of **Protected** using *Mirroring* configures two or more identical copies of user data.

Storage Capacities and Relationships

The following diagram and table document the various storage capacities, used in this benchmark, and their relationships, as well as the storage utilization values required to be reported.



SPC-1 Storage Capacity Utilization			
Application Utilization	46.57%		
Protected Application Utilization	93.15%		
Unused Storage Ratio	6.68%		

Application Utilization: Total ASU Capacity (13,412.881 GB) divided by Physical Storage Capacity (28,800.000 GB)

Protected Application Utilization: (Total ASU Capacity (13,412.881 GB) plus total Data Protection Capacity (14,373.907 GB) minus unused Data Protection Capacity (961.026 GB) divided by Physical Storage Capacity (28,800.000 GB)

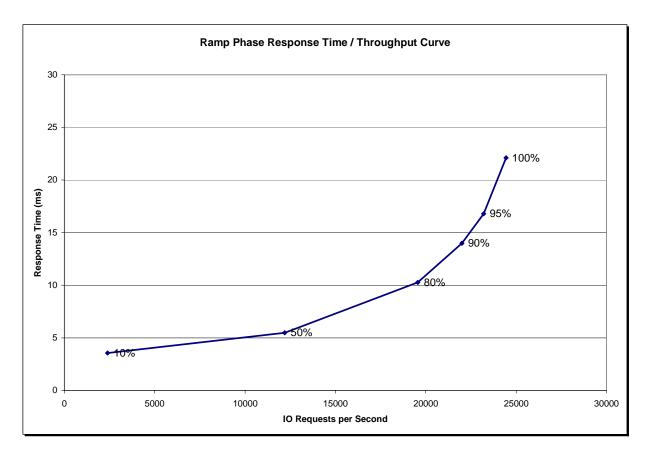
Unused Storage Ratio: Total Unused Capacity (1,922.722 GB) divided by Physical Storage Capacity (28,800.000 GB) and may not exceed 45%.

Detailed information for the various storage capacities and utilizations is available on pages **Error! Bookmark not defined.**-Error! Bookmark not defined. in the Full Disclosure Report.

Response Time - Throughput Curve

The Response Time-Throughput Curve illustrates the Average Response Time (milliseconds) and I/O Request Throughput at 100%, 95%, 90%, 80%, 50%, and 10% of the workload level used to generate the SPC-1 IOPSTM metric.

The Average Response Time measured at the any of the above load points cannot exceed 30 milliseconds or the benchmark measurement is invalid.



Response Time - Throughput Data

	10% Load	50% Load	80% Load	90% Load 95% Load		100% Load	
I/O Request Throughput	2,401.15	12,192.77	19,549.62	21,996.13	23,204.87	87 24,449.27	
Average Response Time (ms):							
All ASUs	3.56	5.48	10.26	13.98	16.79	22.11	
ASU-1	4.85	7.56	13.37	17.30	20.13	25.18	
ASU-2	3.82	5.97	11.78	15.97	18.90	24.38	
ASU-3	0.72	0.86	3.01	6.08	8.78	14.60	
Reads	8.07	12.64	21.54	26.42	29.56	34.46	
Writes	0.62	0.82	2.92	5.88	8.47	14.06	

Item	IBM Description	Feature Code (4 digits) or Part Number (7 digits)	Qty	Unit Price (usd)	т	otal (usd)
HBA	IBM 6Gb SAS HBA	46M0907	2	\$ 199.00	\$	398.00
Storage System	IBM System Storage DS3524 Express Dual Controller	2812	1	\$ 9,299.00	\$	9,299.00
HIC	6Gb SAS 2 Port Daughter Card	3610	2	\$ 1,499.00	\$	2,998.00
Advanced Functions	Turbo Performance	4400	1	\$ 6,850.00	\$	6,850.00
Memory	2 GB cache upgrade	3630	2	\$ 2,499.00	\$	4,998.00
Expansion Unit	IBM System Storage EXP3524 Express	2822	3	\$ 3,999.00	\$	11,997.00
Drives	300GB 10,000 rpm 6Gb SAS 2.5" HDD	5210	96	\$ 549.00	\$	52,704.00
Cables	1m SAS Cable	3708	10	\$ 119.00	\$	1,190.00
	DS3524 3 Year Onsite Repair 24x7 4 Hour Response	67567DT	1	\$ 1,350.00	\$	1,350.00
Maintenance and Warranty	EXP3524 3 Year Onsite Repair 24x7 4 Hour Response	67567F3	3	\$ 1,200.00	\$	3,600.00
	•			Total Price List (usd)	\$	95,384.00

Priced Storage Configuration Pricing


The above pricing includes hardware maintenance and software support for three years, 7 days per week, 24 hours per day. The hardware maintenance and software support provides the following:

- Acknowledgement of new and existing problems with four (4) hours.
- Onsite present of a qualified maintenance engineer or provision of a customer replaceable part within four (4) hours of the above acknowledgement for any hardware failure that results in an inoperative Price Storage Configuration that can be remedied by the repair or replacement of a Priced Storage Configuration component.

Differences between the Tested Storage Configuration (TSC) and Priced Storage Configuration

The difference between the Tested Storage Configuration and Priced Storage Configuration is that the priced disk drives are mounted in an IBM drive carrier and each disk drive is configured to self-identify as a DS3000 brand. That difference, if applied to the TSC, would not have a negative impact on the reported SPC-1 performance.

Priced Storage Configuration Diagram



Priced Storage Configuration Components

Priced Storage Configuration				
2 – IBM 6 Gb dual-ported SAS HBAs				
IBM System Storage® DS3524 Express Turbo				
IBM System Storage® DS3524 Express dual controller with:				
2 GB cache per controller (4 GB total)				
Turbo Performance				
2 – Host Interface Cards (HIC) (1 HIC/controller) (2 – 6 GB SAS host connections per HIC, 4 total, 4 used)				
2 – 6 Gb SAS baseboard host connections per controller (4 total, 0 used))				
1 – 6 Gb SAS drive connections per controller (2 total, 2 used)				
10 – 1m SAS cables				
3 – IBM System Storage® EXP3524 Express expansion units				
96 – 300 GB 10K RPM SAS disk drives 24 disk drives in the base unit 24 disk drives in each expansion unit				