



SPC BENCHMARK 1[™] EXECUTIVE SUMMARY

TEXAS MEMORY SYSTEMS, INC.
TEXAS MEMORY SYSTEMS RAMSAN-620

SPC-1 V1.11

Submitted for Review: October 27, 2009

Submission Identifier: A00085

EXECUTIVE SUMMARY Page 2 of 7

EXECUTIVE SUMMARY

Test Sponsor and Contact Information

Test Sponsor and Contact Information				
Test Sponsor Primary Contact	Texas Memory Systems, Inc. – http://www.texmemsys.com/ Matt Key – <a "="" href="mailto:matches:mailto:matches:mailto:matches:mailto:matches:mailto:matches:mailto:matches:mailto:matches:mailto:matches:mailto:matches:matc</th></tr><tr><th>Test Sponsor
Alternate Contact</th><th>Texas Memory Systems, Inc. – http://www.texmemsys.com/ Jamon Bowen – jamon.b@ramsan.com 10777 Westheimer Road, Suite 600 Houston, TX 77042 Phone (713) 266-3200 FAX: (713) 266-0332			
Auditor	Storage Performance Council – http://www.storageperformance.org Walter E. Baker – AuditService@StoragePerformance.org 643 Bair Island Road, Suite 103 Redwood City, CA 94063 Phone: (650) 556-9384 FAX: (650) 556-9385			

Revision Information and Key Dates

Revision Information and Key Dates			
SPC-1 Specification revision number	V1.11		
SPC-1 Workload Generator revision number	V2.1.0		
Date Results were first used publicly	October 27, 2009		
Date the FDR was submitted to the SPC	October 27, 2009		
Date the priced storage configuration is available for shipment to customers	currently available		
Date the TSC completed audit certification	October 22, 2009		

Tested Storage Product (TSP) Description

The Texas Memory Systems' RamSan-620 rack mounted SLC NAND Flash system is a 2U enterprise class designed solid state disk offering scalable performance and affordable high capacity that is space and power efficient. In addition it offers:

- 1-5TB usable SLC NAND Flash storage capacity
- ECC and RAID protection designed in at the chip level for the ultimate reliability
- Extremely low latency, delivering 250,000 IOPs and 3GB/s random throughput
- Fibre Channel or Infiniband connectivity
- Highly "green" profile at 230 watts typical power consumption

Submission Identifier: A00085

EXECUTIVE SUMMARY Page 3 of 7

Summary of Results

SPC-1 Results			
Tested Storage Configuration (TSC) Name: Texas Memory Systems RamSan-620			
Metric	Reported Result		
SPC-1 IOPS™	254,994.21		
SPC-1 Price-Performance	\$1.13/SPC-1 IOPS™		
Total ASU Capacity	4,896.143 GB		
Data Protection Level	Protected (RAID-5)		
Total TSC Price (including three-year maintenance)	\$287,858		

SPC-1 IOPS™ represents the maximum I/O Request Throughput at the 100% load point.

Total ASU (Application Storage Unit) **Capacity** represents the total storage capacity read and written in the course of executing the SPC-1 benchmark.

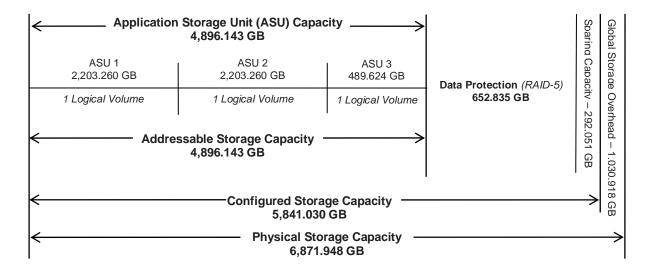
A **Data Protection Level** of **Protected** using **RAID-5** provided data protection by distributing check data corresponding to user data across multiple storage elements in each Storage Device in the form of bit-by-bit parity. In addition, ECC data protection was provided at the sector level.

Submission Identifier: A00085

EXECUTIVE SUMMARY Page 4 of 7

Storage Capacities and Relationships

The following diagram and table document the various storage capacities, used in this benchmark, and their relationships, as well as the storage utilization values required to be reported.



SPC-1 Storage Capacity Utilization				
Application Utilization	71.25%			
Protected Application Utilization	80.75%			
Unused Storage Ratio	0.00%			

Application Utilization: Total ASU Capacity (4,896.143 GB) divided by Physical Storage Capacity (6,871.948 GB)

Protected Application Utilization: (Total ASU Capacity (4,896.143 GB) plus total Data Protection Capacity (652.835 GB) minus unused Data Protection Capacity (0.000 GB) divided by Physical Storage Capacity (6,871.948 GB)

Unused Storage Ratio: Total Unused Capacity (0.000 GB) divided by Physical Storage Capacity (6,871.948 GB) and may not exceed 45%.

Detailed information for the various storage capacities and utilizations is available on pages 18-19 in the Full Disclosure Report.

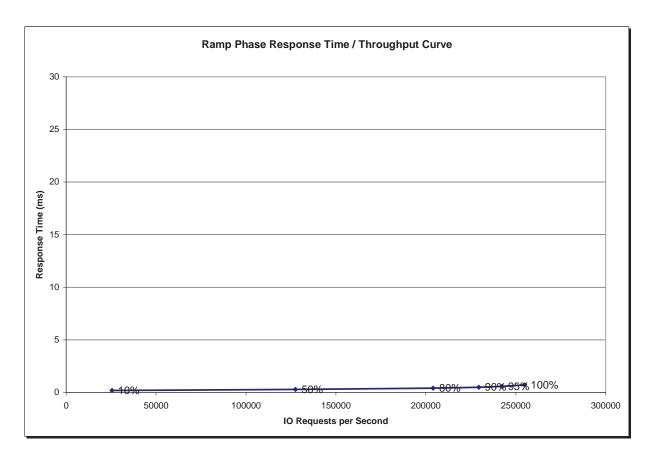
Submission Identifier: A00085

EXECUTIVE SUMMARY Page 5 of 7

Response Time - Throughput Curve

The Response Time-Throughput Curve illustrates the Average Response Time (milliseconds) and I/O Request Throughput at 100%, 95%, 90%, 80%, 50%, and 10% of the workload level used to generate the SPC-1 IOPS™ metric.

The Average Response Time measured at the any of the above load points cannot exceed 30 milliseconds or the benchmark measurement is invalid.



Response Time - Throughput Data

	10% Load	50% Load	80% Load	90% Load	95% Load	100% Load
I/O Request Throughput	25,505.41	127,521.34	203,995.39	229,490.10	242,258.35	254,994.21
Average Response Time (ms):		J	l			
All ASUs	0.19	0.29	0.41	0.49	0.57	0.72
ASU-1	0.21	0.30	0.40	0.47	0.54	0.70
ASU-2	0.17	0.27	0.37	0.44	0.50	0.60
ASU-3	0.15	0.29	0.45	0.56	0.65	0.82
Reads	0.27	0.34	0.41	0.46	0.50	0.62
Writes	0.13	0.26	0.41	0.51	0.61	0.79

Submission Identifier: A00085

EXECUTIVE SUMMARY Page 6 of 7

Priced Storage Configuration Pricing

n#Qty	Part	Description	Unit Price	9). 2):	Ext. Price
IARDW	ARE				
1,	U-PamSan-620/5TB	5-TB Ram San-620 Includes: 5TB Flash storage I-FC I 40 (dual ported 4Gbit Fibre Channel). Ped undant batteries, fans and power modules.	\$ 220,000	\$	220,000
2	3 U-FC-140	Additional Dual 4-Gb Fibre Channel Link. Up to three additional links can be ordered.	\$3,000	\$	9,000
3	U-620-ActiveSpare	firmware feature that enables designation of one FTF card as an active spare.	\$4,000	\$	4,000
lardware l lardware [0%	\$ \$	233,000
IAR DWA	ARE SUB-TOTAL			\$	233,000
UPPOR	T		- 1		
3	U-620-C ritical-Year	Advanced Parts Replacement with 7x24x4 on-site service for one year, which must run concurrent with first year of warranty. If this SKU is ordered, [24x7-Phone-Support] and [SparesKit] must be ordered per site. Customer is responsible for shipping. Price and availability may vary based on location.*	\$4000/urit	\$	4,000
4	l U-620-C ritical-Add Yr	Advanced Parts Replacement with 7x24x4 on-site Service for one year. [24x7-Phone-Support] must be ordered per site. Customer is responsible for shipping. Price and availability may vary based on location. Maximum of two additional years of on-site service can be ordered.*	\$4000/unit+ 5% of hardware list	\$	15,650
5	U-620-C ritical-Add Yr	Advanced Parts Replacement with 7x24x4 on-site Service for one year. [24x7-Phone-Support] must be ordered per site. Customer is responsible for shipping. Price and availability may vary based on location. Maximum of two additional years of on-site service can be ordered.*	\$4000/unit + 5% of hardware list	\$	15,650
6	3 U-24×7-Phone-Support	One-year 24x7 technical support by phone per site.	\$ 1,000	\$	3,000
7	I U-620- Spares Kit/256GBFM	Includes Power Supply, Fan Bank, Spare 256GB Flash Module.	\$ 8,750	\$	8,750
upport Lis	r Price			Œ.	47,050
upport Dis			0%	\$	-
	SUB-TOTAL		,	\$	47,050
DDITIO	ONAL ITEMS				
8	8 U-QLE2460	Qlogic 4gb Fibre channel host bus adapters	\$929	\$	7,432
9	8 N-3MFCFC	Three meter LC-LC i bre channel cable	\$22	\$	176
оппо	NAL ITEMS SUB-TOT	ral.		\$	7,608
10	l Shipping	Overnight courier service	\$200	\$	200
TOTAL	PURCHASE PR	ICE		\$	287,858

EXECUTIVE SUMMARY Page 7 of 7

Differences between the Tested Storage Configuration (TSC) and Priced Storage Configuration


There were no differences between the TSC and Priced Storage Configuration.

Benchmark Configuration (BC)/Tested Storage Configuration (TSC) Priced Storage Configuration Diagram

Texas Memory Systems RamSan-620

4 – dual port 4Gb FC Controllers20 – 320 GiB Solid State Devices

8 - Qlogic QLE2462 HBAs



8 – Supermicro AMD Opteron Host Systems

Submission Identifier: A00085

Submitted for Review: October 27, 2009

Benchmark Configuration/Tested Storage Configuration Priced Storage Configuration Components

Host System:	Tested Storage Configuration (TSC)/ Priced Storage Configuration:			
8 – Supermicro AMD Opteron Servers, each with:	8 – Qlogic QLE2462 4Gb dual-port PCle HBAs			
2 – AMD Opteron Model 275 dual core 2.2 GHz CPUs	Texas Memory Systems RamSan-620 4 – dual port 4Gb FC controllers 16 GB controller cache (768 MiB/Solid State Device)			
2 x 1024 KB L2 cache per CPU				
4 GB main memory				
Windows Server 2003 Enterprise Edition with SP2	8 – 4Gb Fibre Channel front-end connections 4 – proprietary bus backend connections			
TMS MPIO Driver 1.1.5	20 – 320 GiB Solid State Devices			
PCI				
WG				